

3.5x3.5x0.65mm Power Top H Power LED

OSXX3535C1A-150mA

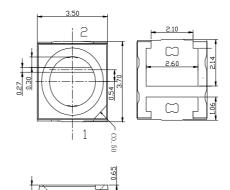
■Features

- · Highest luminous flux
- · Super energy efficiency
- · Long lifetime operation
- · Superior UV Resistance

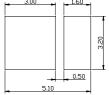
■Applications

- Read lights (car, bus, aircraft)
- Portable (flashlight, bicycle)
- Bollards / Security / Garden
- Traffic signaling / Beacons
- In door / Out door Commercial lights
- · Automotive Ext

■Outline Dimension



Recommended Soldering Patter

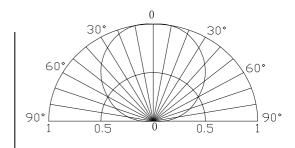


Unit:mm Tolerance:±0.20mm unless otherwise noted

■Absolute Maximum Rating

Item	Crimbal	Valı	Unit	
пеш	Symbol	W/M/B/PG	Y/R	Ollit
DC Forward Current	\mathbf{I}_{F}	150 150		mA
Pulse Forward Current#	I_{FP}	200	200	mA
Reverse Voltage	V_R	5	5	V
Power Dissipation	P_D	540	390	mW
Operating Temperature	Topr	-30 ~ +85		$^{\circ}\mathbb{C}$
Storage Temperature	Tstg	-40~ +100		$^{\circ}\mathbb{C}$
Lead Soldering Temperature	Tsol	260°C /	-	

Directivity



#Pulse width Max.10ms Duty ratio max 1/10

■Electrical -Optical Characteristics

(Ta=25°C)

(Ta=25°C)

	Color		$V_{F}(V)$		$I_R(\mu A)$	Φv(lm)*		CCT(K)\Wd(nm)*			2θ1/2(deg)			
Part Number			Min.	Typ.	Max.	Max.	Min.	Тур.	Max.	Min.	Тур.	Max.	Тур.	
			I _F =150mA			$V_R=5V$	I _F =150mA							
OSW43535C1A-150mA	White	W		3.0	3.2	3.6	10	45	55	-	CCT:	5800~7	7000K	120
OSM53535C1A-150mA	Warm White	M		3.0	3.2	3.6	10	45	55	-	CCT:2700~3500K		120	
OSB53535C1A-150mA	Blue	В		3.0	3.2	3.6	10	6	10	-	460	465	470	120
OSG53535C1A-150mA	Pure Green	PG		3.0	3.2	3.6	10	20	25	-	515	520	525	120
OSY53535C1A-150mA	Yellow	Y		1.8	2.2	2.6	10	10	15	-	585	590	595	120
OSR53535C1A-150mA	Red	R		1.8	2.2	2.6	10	15	20	-	620	625	630	120

^{*1} Tolerance of measurements of chromaticity coordinate is $\pm 10\%$

LED & Application Technologies









http://www.optosupply.com VER A.1.4

^{*2} Tolerance of measurements of dominant wavelength is ±1nm

^{*3} Tolerance of measurements of luminous flux is $\pm 15\%$

^{*4} Tolerance of measurements of forward voltage is±0.1V

^{*5.} Don't drive at rated current more than 5s without heat sink for Power Top H emitter series



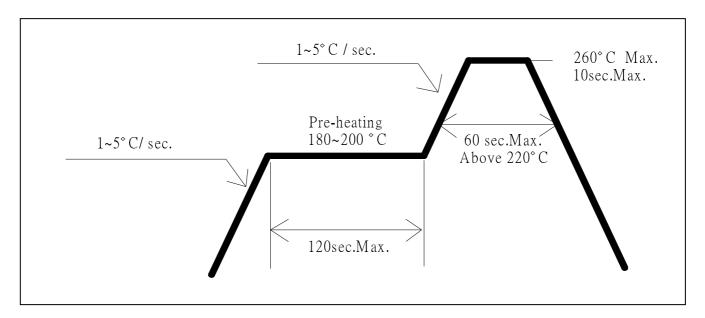
3.5x3.5x0.65mm Power Top H Power LED

OSXX3535C1A-150mA

■ Soldering Conditions

	Reflow Soldering	Ha	Hand Soldering			
Pre-Heat	180 ∼ 200°C					
Pre-Heat Time	120 sec. Max.		350°C Max.			
Peak temperature	260°C Max.	Temperature	3 sec. Max.			
Dipping Time	10 sec. Max.	Soldering time	(one time only)			
Condition	Refer to Temperature-profile		(======================================			

• Reflow Soldering Condition(Lead-free Solder)



- *Recommended soldering conditions vary according to the type of LED
- *Although the recommended soldering conditions are specified in the above table, reflow, or hand soldering at the lowest possible temperature is desirable for the LEDs.
- *A rapid-rate process is not recommended for cooling the LEDs down from the peak temperature.
- •All SMD LED products are pb-free soldering available.
- Occasionally there is a brightness decrease caused by the influence of heat or ambient atmosphere during air reflow. It is recommended that the User use the nitrogen reflow method.
- Repairing should not be done after the LEDs have been soldered. When repairing is unavoidable a double-head soldering iron should be used. It should be confirmed beforehand whether the characteristics of the LEDs will or will not be damaged by repairing.
- Reflow soldering should not be done more than two times.
- When soldering, do not put stress on the LEDs during heating.
- After soldering, do not warp the circuit board.









LED & Application Technologies

http://www.optosupply.com VER A.1.4

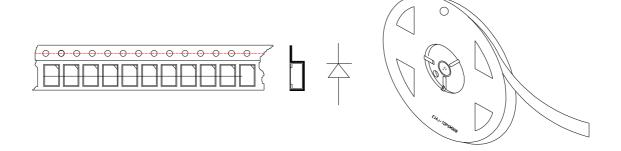


3.5x3.5x0.65mm Power Top H Power LED

OSXX3535C1A-150mA

PACKING

Tape leader and reel (2000pcs/Reel)



Moisture Resistant Packing

